Minikin ERi

with serial number starting with "A"

Battery replacement

EMS Brno, April 2021

Michal Bellan

Related tools and accessories:



Minikin ERi



Tweezers



Dessicant bag



IrDA/USB cable



Battery for screwless terminals (Wago)




Single squeezer for Wago

Electronics removal

- Unscrew the datalogger plug.
- Gently pull out the electronics from the datalogger case.








Battery reset


- Short circuit the battery terminals of old battery for few seconds - see picture. This will reset the battery life counter. Tweezers is the ideal tool for this.
- Exceptionally you can reset the counter also by short circuiting of new battery – not more than one second.
- Note that the battery counter can be reset also from Mini32 (Configuration>More>Batt. reset)




Battery removal

Use special tool. Squeeze the positive battery terminal and remove the battery wire.

Note: The plastic cover of terminals is fragile so they can easy break. Handle with care!








Battery removal

- Squeeze the negative battery terminal and remove the battery wire.
- Remember the battery polarity.








Battery inserting


- Use special tool and gently insert the terminals of new battery.
- Notice the polarity "+" on the battery (in red) and "+" on the PCB.
- It is good idea to write down the time stamp of battery replacement.
- Gently pull battery into the window in PCB.







Putting back together

- Try to keep the original wire leading:
 - lead the wires between PCB and the battery
 - insert half of electronics into the datalogger case
 - loop the remaining wire.







Putting back together

- Insert new desiccant bag and pull electronics into the datalogger case
- Screw up the datalogger plug

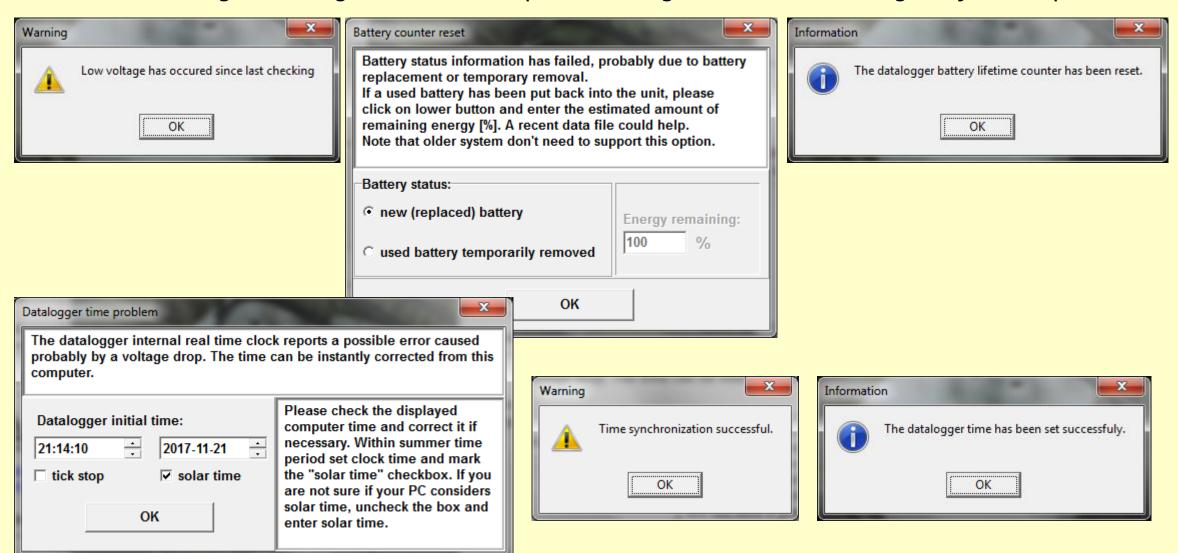






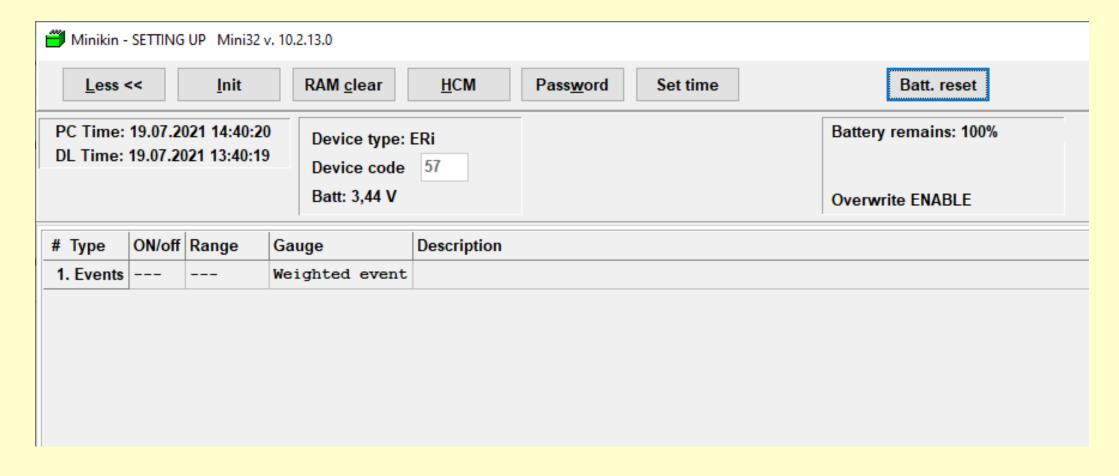
Sensor set up

Run Mini32 and go to Configuration. You will pass following windows and messages – just accept them:



Battery counter

When the battery short circuit has been omitted, you must reset the battery counter manually: Configuration > More > Batt. reset.



Good luck!